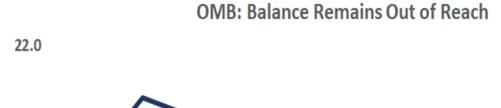


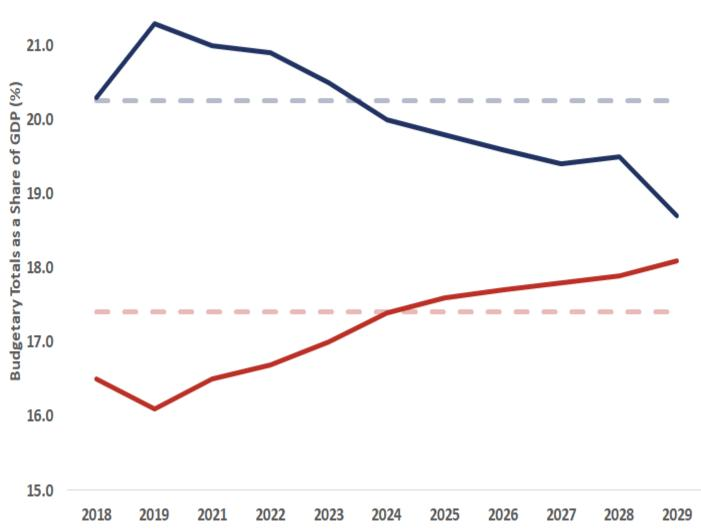
## **Insight**

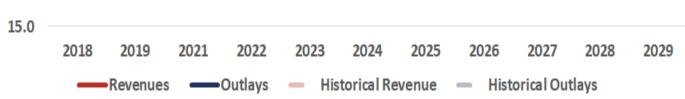
## Highlights of FY2020 President's Budget

**GORDON GRAY | MARCH 11, 2019** 

## By the Numbers







**Taxes:** Compared to its own baseline, the *President's Budget* makes essentially no changes in revenues. As a share of gross domestic product (GDP), however, revenues are projected to increase. For context, the *President's Budget* assumes that revenues dip well below the historical average (at levels that are typically seen during recessions) before trending upward.

**Spending:** By the end of the budget window, the *President's Budget* would decrease spending by over \$2.7 trillion over the next 10 years, sending outlays 1.6 percentage points below historic norms.

**Deficits:** The *President's Budget* assumes projected deficits decline substantially from 3.8 percent of GDP to 0.6 percent of GDP, based upon the Office of Management and Budget's (OMB) own assumptions, through a combination of significant spending reductions, optimistic assumed economic growth, and savings on debt service.

**Interest Payments:** Interest payments on the debt will reach \$823 billion in 2029. This sum reflects a more than tripling of debt service costs of \$240 billion in FY2016, the year before President Trump assumed office.

**Debt Held by the Public:** Borrowing from the public would increase as a share of the economy under the *President's Budget*, reaching 82.1 percent of GDP in 2022, before dropping to 71.3 percent of GDP by 2029 – which would be the lowest level of debt outstanding since FY2012.

## **Economic Projections**

	2018	2019	2020	2021	2022	2023	2024	2025	2026	2027	2028	2029
Real GDP Growth (YoY)												
OMB	2.9	3.2	3.1	3.0	3.0	3.0	3.0	2.9	2.8	2.8	2.8	2.8
CBO	2.7	2.9	2.0	1.6	1.6	1.7	1.8	1.8	1.7	1.8	1.8	1.8
Unemployment Rate (%)												
OMB	3.9	3.6	3.6	3.7	3.9	4.0	4.1	4.2	4.2	4.2	4.2	4.2
СВО	4.0	3.6	3.6	4.0	4.5	4.8	4.8	4.8	4.8	4.8	4.8	4.7
10-Year Treasury Note Interest Rate (%)												
OMB	2.9	3.4	3.6	3.8	3.8	3.7	3.7	3.7	3.7	3.7	3.7	3.7
СВО	2.7	3.3	3.6	3.7	3.7	3.8	3.7	3.7	3.7	3.7	3.7	3.7

The *President's Budget* includes substantially more optimistic economic projections than does the Congressional Budget Office (CBO) projections in terms of real GDP growth and unemployment. Under the president's budget, real GDP is assumed to grow about 1.2 percentage points faster than in CBO's projection. These effects combine to increase tax revenues and reduce debt service. Indeed, persistent, higher growth of just 0.1 percentage points should lead to \$307 billion in deficit reduction.